HOLY CROSS CATHOLIC CHURCH

NEW COMMUNITY HALL

SCHEMATIC DESIGN PRESENTATION



Soderstrom Architects

JUNE 2023

1331 NW Lovejoy Street, Suite Number 775 | Portland, OR 97209 | sdra.com





EXISTING SITE PLAN

Schematic Design 3






PROPOSED SITE PLAN

Schematic Design 4



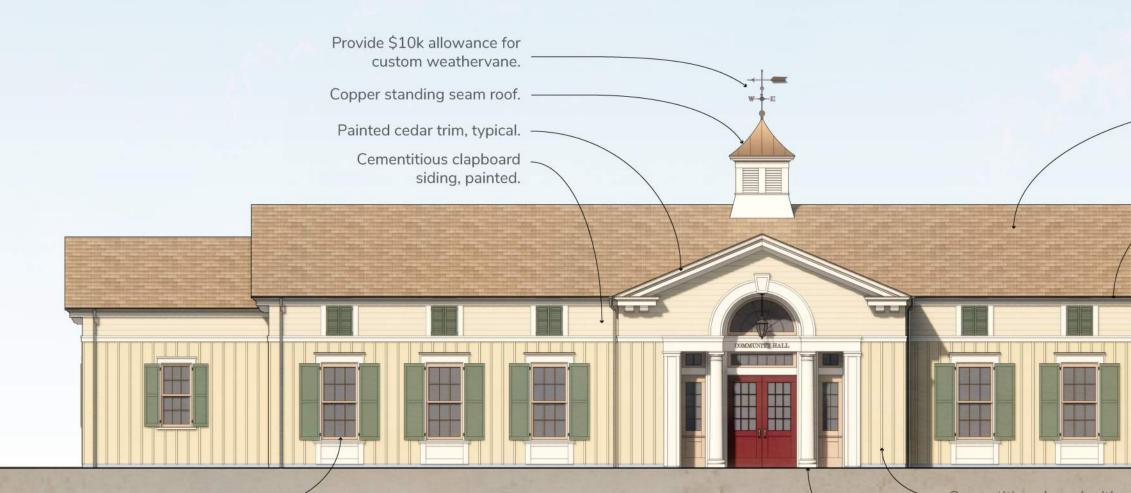


PROPOSED FLOOR PLAN





Schematic Design 5



Option A: Aluminum-clad wood – windows & commercial grade doors, custom exterior color, factory primed interior, Marvin or equal.

Option B: Hullworks 100-year window.

10

Cementitious board with applied 1x3 cedar battens, painted, typical.

Chadsworth Columns, structural exterior columns, Roman Doric #104, painted.



New Community Hall Holy Cross Catholic Church June 2023

SOUTH ELEVATION

Composite polymer shake roofing, DaVinci, Brava, or equal.

Galvanized metal half-round gutters & downspouts, typical.

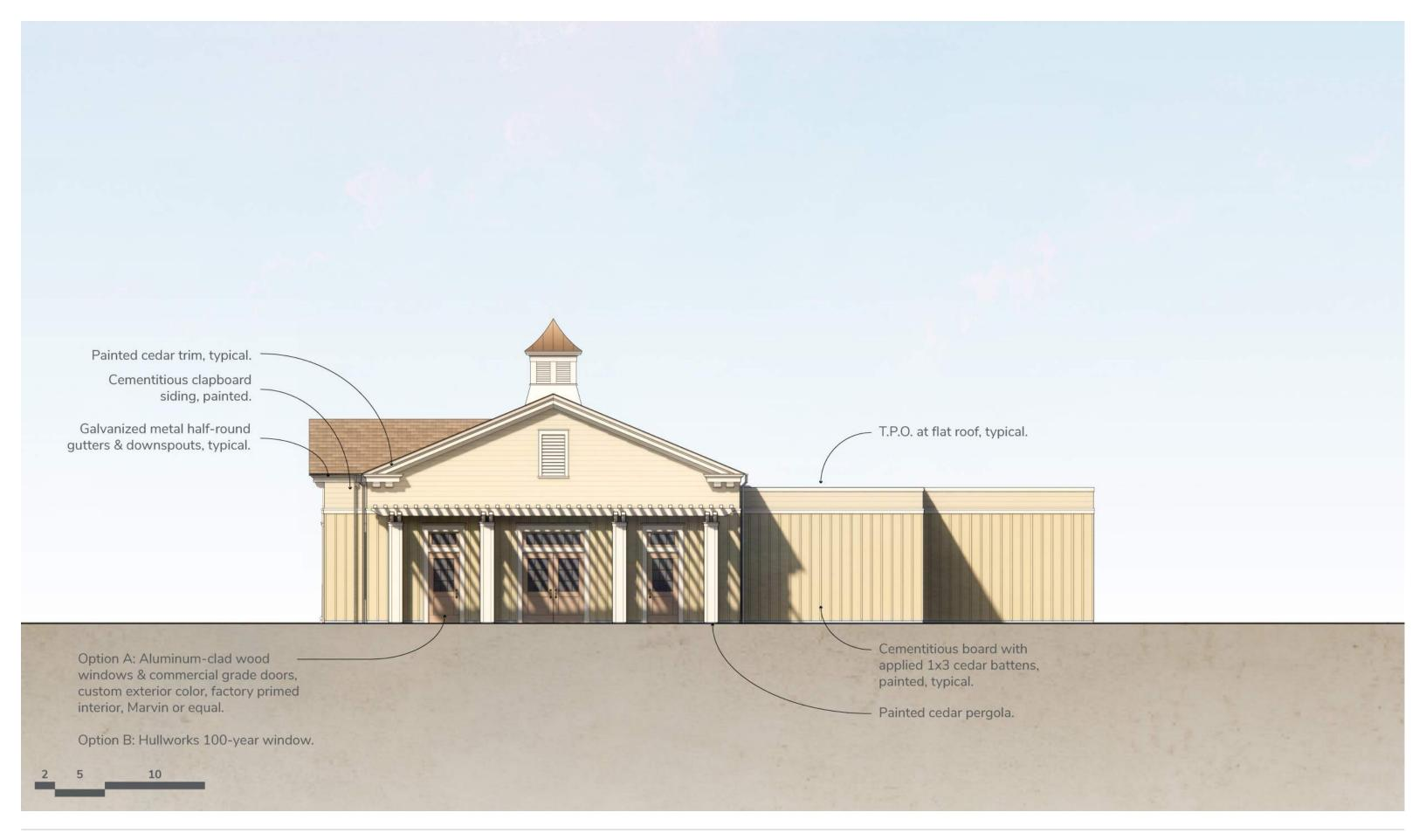
Decorative fixed shutters, typical.

Painted cedar pergola.

Operable painted wood shutters by Timberlane or equal.

Painted cedar trim, typical.

Schematic Design 6



EAST ELEVATION

Schematic Design 7





NORTH ELEVATION

Composite polymer shake roofing, DaVinci, Brava, or equal.

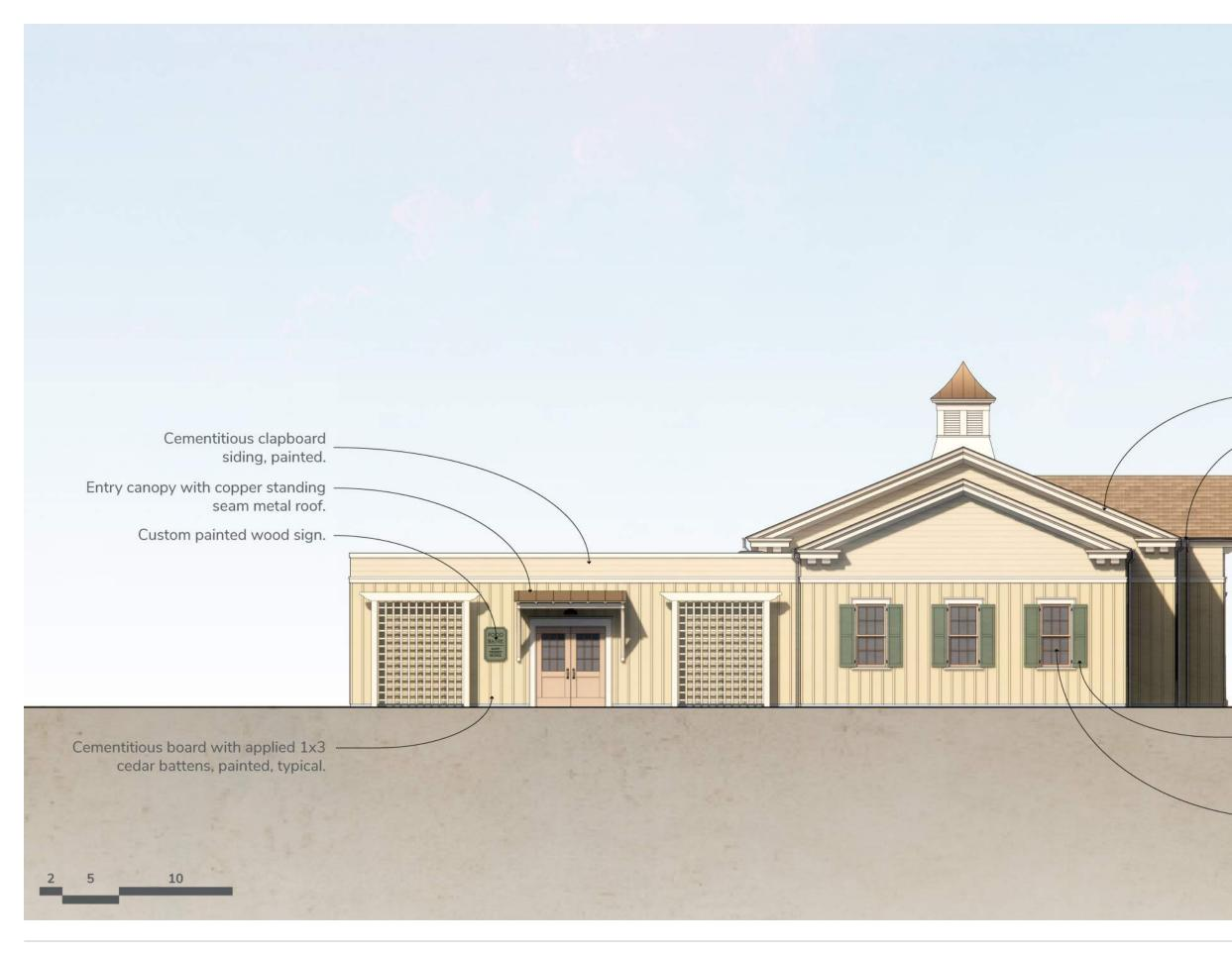
Galvanized metal half-round gutters & downspouts, typical.

Painted cedar trim, typical.

Overhead garage door.

Cementitious board with applied 1x3 cedar battens, painted, typical.

Schematic Design 8





WEST ELEVATION

Painted cedar trim, typical.

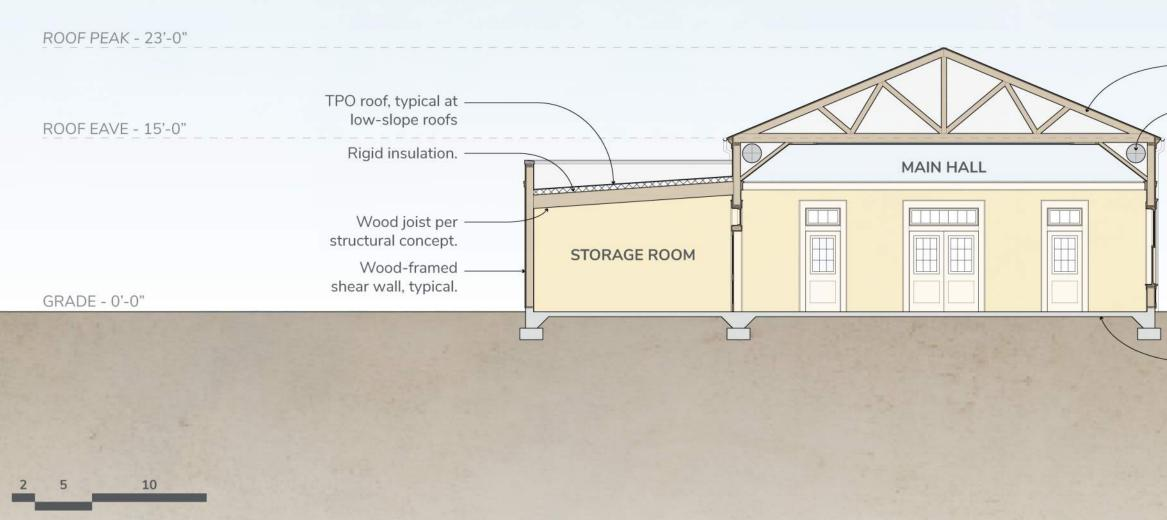
Galvanized metal half-round gutters & downspouts, typical.

Operable painted wood shutters by Timberlane or equal.

Option A: Aluminum-clad wood windows & commercial grade doors, custom exterior color, factory primed interior, Marvin or equal.

Option B: Hullworks 100-year

Schematic Design 9





TYPICAL SECTION

	 Prefabricated wood roof truss 		
/	 HVAC ducting above finish ceiling, typical. 		
14 3	And Alas and		
-	 Slab-on-grade below finish floor 		
		1. A.	

Schematic Design 10





EXTERIOR VIEW SOUTHEAST CORNER Schematic Design 11





EXTERIOR VIEW SOUTHWEST CORNER Schematic Design 12





EXTERIOR VIEW NORTHWEST CORNER

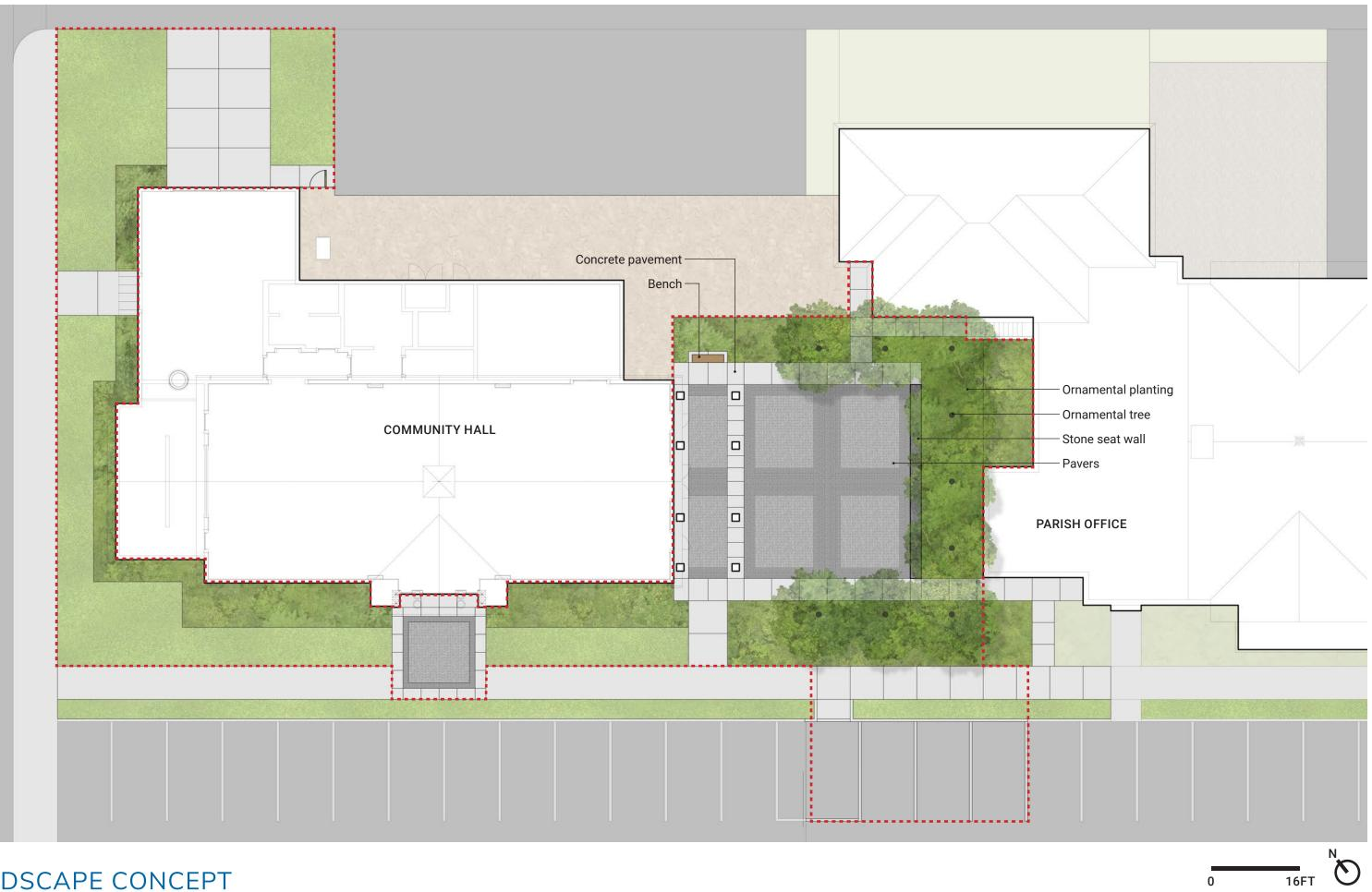
Schematic Design 13





INTERIOR VIEW MAIN HALL Schematic Design | 14

LANDSCAPE CONCEPT



N STANFORD AVENUE